Rates and Proportionality



ESSENTIAL QUESTION

How can you use rates and proportionality to solve real-world problems?



LESSON 4.1 Unit Rates

LESSON 4.2

Constant Rates of Change

LESSON 4.3

Proportional Relationships and Graphs





Real-World Video

You can use rates to describe lots of real-world situations. A cyclist can compute rates such as miles per hour or rotations per minute.





my.hrw.com

Go digital with your write-in student edition, accessible on any device.



Math On the Spot

Scan with your smart phone to jump directly to the online edition, video tutor, and more.



Animated Math

Interactively explore key concepts to see how math works.



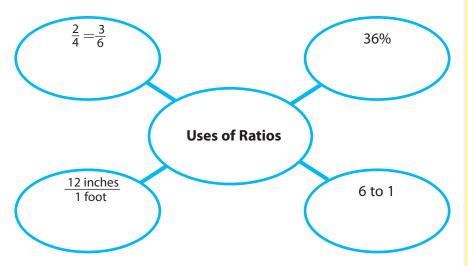
Personal Math Trainer

Get immediate feedback and help as you work through practice sets.



Visualize Vocabulary

Use the 🖌 words to complete the graphic. You can put more than one word in each bubble.



Understand Vocabulary

Match the term on the left to the definition on the right.

- 1. rate of change
- **A.** Statement that two rates or ratios are equivalent.
- **B.** A rate that describes how one quantity changes in relation to another quantity.
- 3. unit rate

2. proportion

C. Rate in which the second quantity is one unit.

Vocabulary

Review Words

constant (constante)

- ✓ conversion factor (factor de conversión)
- equivalent ratios (razones equivalentes)
- percent (porcentaje)
 rate (tasa)
- ✓ ratio (razón)

Preview Words

complex fraction (fracción compleja) constant of proportionality (constante de proporcionalidad) proportion (proporción) proportional relationship (relación proporcional) rate of change (tasa de cambio) unit rates (tasas unitarias)

Active Reading

Three-Panel Flip Chart Before beginning the module, create a three-panel flip chart to help you organize what you learn. Label each flap with one of the lesson titles from this module. As you study each lesson, write important ideas like vocabulary, properties, and formulas under the appropriate flap.

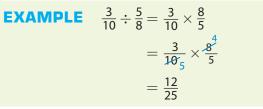


Are **VOU** Ready?

Complete these exercises to review skills you will need for this module.



Operations with Fractions

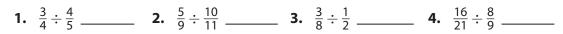


 $\label{eq:multiply-by-the-reciprocal} Multiply by the reciprocal of the divisor.$

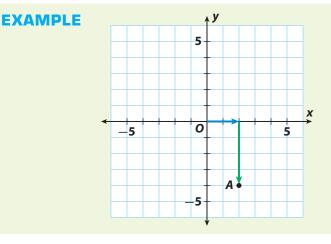
Divide by the common factors.

Simplify.

Divide.



Ordered Pairs

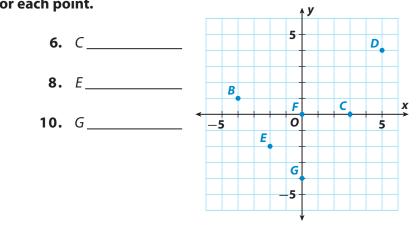


To write the ordered pair for A, start at the origin. Move 2 units right. Then move 4 units down. The ordered pair for point A is (2, -4).

Write the ordered pair for each point.



- **7.** D_____
- **9.** F_____



Are Ready? (cont'd)

Complete these exercises to review skills you will need for this module.

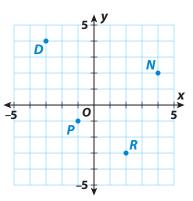
Operations with Fractions

11. A track is $\frac{3}{4}$ mile long. The track is measured in units called furlongs. One furlong is equivalent to $\frac{1}{8}$ mile. How long is the track in furlongs? Show your work.

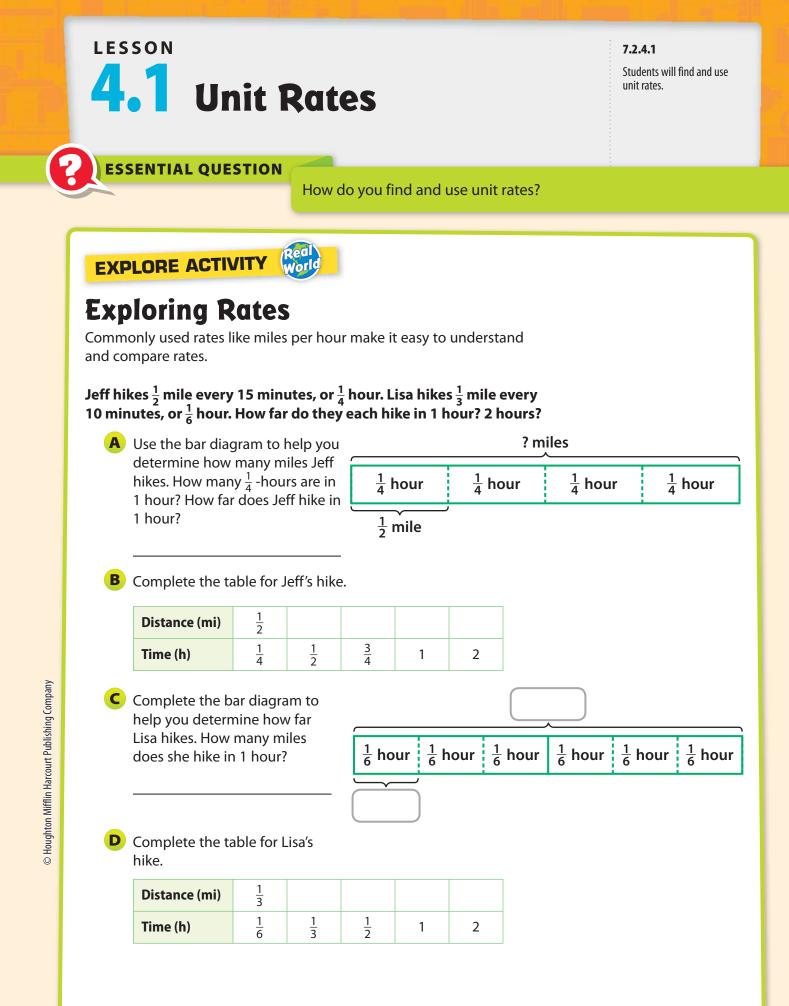
12. Which is greater: $\frac{1}{2} \div \frac{7}{10}$ or $\frac{1}{2} \div \frac{7}{8}$? How do you know?

Ordered Pairs

13. The origin on the coordinate grid represents Lincoln Middle School. Dora, Pedro, Naomi, and Rajeev live at the points represented by their initials. Write the ordered pair for each student's home with respect to the location of Lincoln Middle School.



C Houghton Mifflin Harcourt Publishing Company



EXPLORE ACTIVITY (cont'd)

Reflect

- How did you find Jeff's distance for $\frac{3}{4}$ hour? 1.
- Which hiker walks farther in one hour? Which is faster? 2.



Finding Unit Rates

A rate is a comparison of two quantities that have different units, such as miles and hours. Rates are often expressed as **unit rates**, that is, with a denominator of 1 unit.

 $\frac{60 \text{ miles } \div 2}{2 \text{ hours } \div 2} = \frac{30 \text{ miles}}{1 \text{ hour}}$

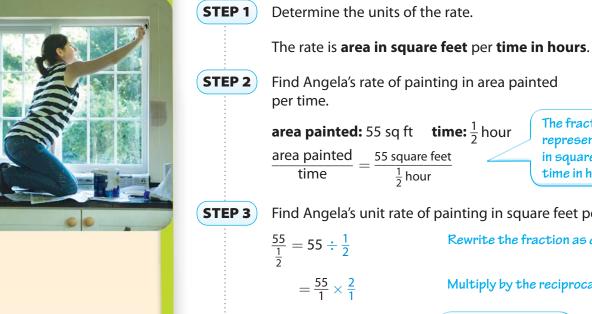
This means 30 miles per hour.

When the two quantities being compared in the rate are both fractions, the rate is expressed as a *complex fraction*. A **complex fraction** is a fraction that has a fraction in its numerator, denominator, or both.

$$\frac{\frac{a}{b}}{\frac{c}{d}} = \frac{a}{b} \div \frac{c}{d}$$

EXAMPLE 1

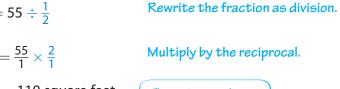
While remodeling her kitchen, Angela is repainting. She estimates that she paints 55 square feet every half-hour. How many square feet does Angela paint per hour?



Ó

The fraction **area painted:** 55 sq ft **time:** $\frac{1}{2}$ hour represents area $\frac{\text{area painted}}{\text{time}} = \frac{55 \text{ square feet}}{\frac{1}{2} \text{ hour}}$ in square feet per time in hours.

Find Angela's unit rate of painting in square feet per hour.



 $=\frac{110 \text{ square feet}}{1 \text{ hour }}$ The unit rate has a denominator of 1.

Angela paints 110 square feet per hour.



- **3.** Paige mows $\frac{1}{6}$ acre in $\frac{1}{4}$ hour. How many acres does Paige mow per hour?
- **4.** Greta uses 3 ounces of pasta to make $\frac{3}{4}$ of a serving of pasta. How many

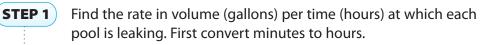
ounces of pasta are there per serving?_

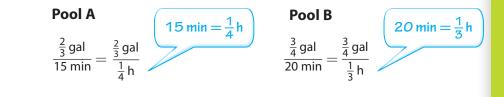
Using Unit Rates

You can use unit rates to simplify rates and ratios that appear complicated, such as those containing fractions in both the numerator and denominator.

EXAMPLE 2

Two pools are leaking. After 15 minutes, pool A has leaked $\frac{2}{3}$ gallon. After 20 minutes, pool B has leaked $\frac{3}{4}$ gallon. Which pool is leaking faster?





Pool B

STEP 2

Pool A

To find the unit rates, first rewrite the fractions.

| $\frac{\frac{2}{3}\text{gal}}{\frac{1}{4}\text{h}} = \frac{2}{3} \div \frac{1}{4}$ | $\frac{\frac{3}{4}\text{ gal}}{\frac{1}{3}\text{ h}} = \frac{3}{4} \div \frac{1}{3}$ |
|--|--|
| 4 · · | 3 |

STEP 3

ò

C Houghton Mifflin Harcourt Publishing Company

P 3 To divide, multiply by the reciprocal.





Compare the unit rates.


Pool A Pool B

$$2\frac{2}{3} > 2\frac{1}{4}$$



| | N | ntec | |
|----|---|------|--|
| Мy | N | otes | |

How do you compare mixed numbers?

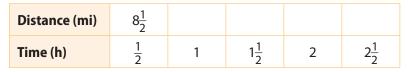


YOUR TURN

5. One tank is filling at a rate of $\frac{3}{4}$ gallon per $\frac{2}{3}$ minute. A second tank is filling at a rate of $\frac{5}{8}$ gallon per $\frac{1}{2}$ minute. Which tank is filling faster?

Guided Practice

1. Brandon enters bike races. He bikes $8\frac{1}{2}$ miles every $\frac{1}{2}$ hour. Complete the table to find how far Brandon bikes for each time interval. (Explore Activity)



Find each unit rate. (Example 1)

2. Julio walks $3\frac{1}{2}$ miles in $1\frac{1}{4}$ hours.

- **3.** Kenny reads $\frac{5}{8}$ page in $\frac{2}{3}$ minute.
- **4.** A garden snail moves $\frac{1}{6}$ foot in $\frac{1}{3}$ hour.
- **5.** A machine covers $\frac{5}{8}$ square foot in $\frac{1}{4}$ hour.

Find each unit rate. Determine which is lower. (Example 2)

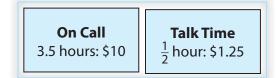
- 6. Brand A: 240 mg sodium for $\frac{1}{3}$ pickle or Brand B: 325 mg sodium for $\frac{1}{2}$ pickle
- 7. Ingredient C: $\frac{1}{4}$ cup for $\frac{2}{3}$ serving or Ingredient D: $\frac{1}{3}$ cup for $\frac{3}{4}$ serving

ESSENTIAL QUESTION CHECK-IN

8. How can you find a unit rate when given a rate?

4.1 Independent Practice

9. The information for two pay-as-you-go cell phone companies is given.



- **a.** What is the unit rate in dollars per hour for each company?
- **b.** Analyze Relationships Which company offers the best deal? Explain your answer.
- **c.** What If? Another company offers a rate of \$0.05 per minute. How would you find the unit rate per hour?
- **d.** Draw Conclusions Is the rate in part **c** a better deal than On Call or Talk Time? Explain.
- Represent Real-World Problems Your teacher asks you to find a recipe that includes two ingredients with a rate of ^{2 units}/_{3 units}.
 - **a.** Give an example of two ingredients in a recipe that would meet this requirement.



b. If you needed to triple the recipe, would the rate change? Explain.

Class

- **11.** A radio station requires DJs to play 2 commercials for every 10 songs they play. What is the unit rate of songs to commercials?
- **12. Multistep** Terrance and Jesse are training for a long-distance race. Terrance trains at a rate of 6 miles every half hour, and Jesse trains at a rate of 2 miles every 15 minutes.
 - **a.** What is the unit rate in miles per hour for each runner?
 - **b.** How long will each person take to run a total of 50 miles at the given rates?
 - **c.** Sandra runs at a rate of 8 miles in 45 minutes. How does her unit rate compare to Terrance's and to Jesse's?

Personal

Math Trainer

13. Analyze Relationships Eli takes a typing test and types all 300 words in $\frac{1}{10}$ hour. He takes the test a second time and types the words in $\frac{1}{12}$ hour. Was he faster or slower on the second attempt? Explain.

H.O.T.

FOCUS ON HIGHER ORDER THINKING

14. Justify Reasoning An online retailer sells two packages of protein bars.

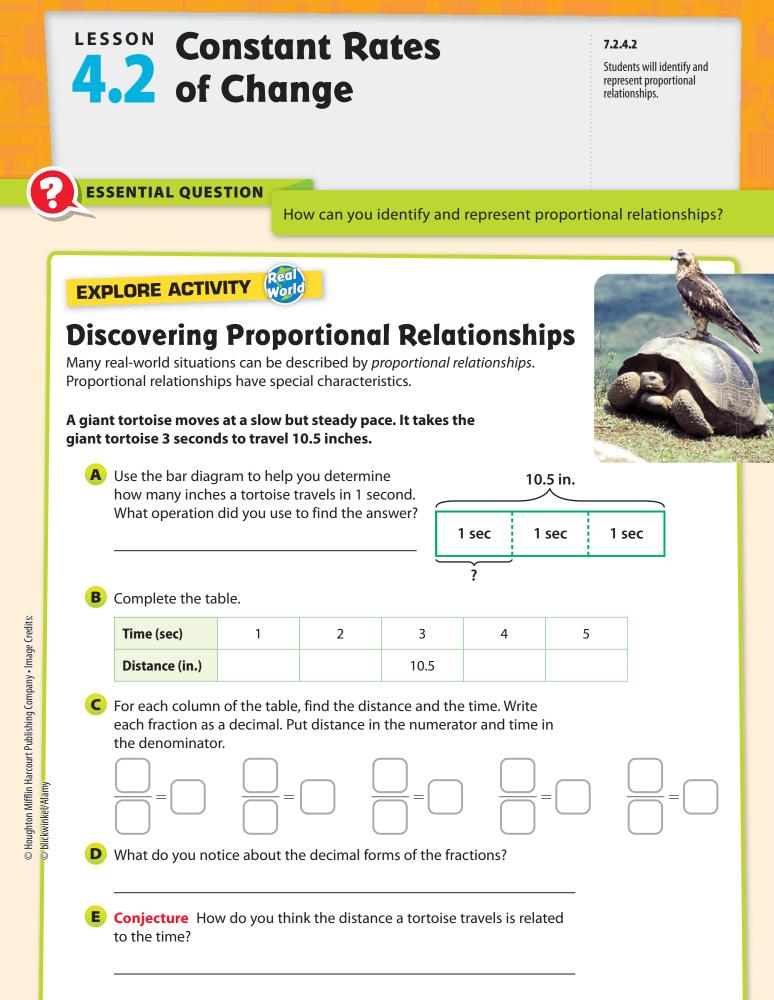
| Package | 10-pack of 2.1 ounce bars | 12-pack of 1.4 ounce bars |
|-----------|------------------------------|------------------------------|
| Cost (\$) | 15.37 | 15.35 |

a. Which package has the better price per bar?

b. Which package has the better price per ounce?

- c. Which package do you think is a better buy? Justify your reasoning.
- **15.** Check for Reasonableness A painter painted about half a room in half a day. Coley estimated the painter would paint 7 rooms in 7 days. Is Coley's estimate reasonable? Explain.
- **16.** Communicate Mathematical Ideas If you know the rate of a water leak in gallons per hour, how can you find the number of hours it takes for 1 gallon to leak out? Justify your answer.

Work Area



EXPLORE ACTIVITY (cont'd)

Reflect

- 1. Suppose the tortoise travels for 12 seconds. Explain how you could find the distance the tortoise travels.
- 2. How would you describe the rate of speed at which a tortoise travels?



Proportional Relationships

A rate of change is a rate that describes how one quantity changes in relation to another quantity. A **proportional relationship** between two quantities is one in which the rate of change is constant, or one in which the ratio of one quantity to the other is constant.

Any two rates or ratios based on a given proportional relationship can be used to form a *proportion*. A **proportion** is a statement that two rates or ratios are equivalent, for example, $\frac{6 \text{ mi}}{2 \text{ h}} = \frac{3 \text{ mi}}{1 \text{ h}}$, or $\frac{2}{4} = \frac{1}{2}$.

My Notes

Red **EXAMPLE 1**

Callie earns money by dog sitting. Based on the table, is the relationship between the amount Callie earns and the number of days a proportional relationship?

| Number of Days | 1 | 2 | 3 | 4 | 5 |
|--------------------|----|----|----|----|----|
| Amount Earned (\$) | 16 | 32 | 48 | 64 | 80 |

\$16

1 day

\$16

\$16 = 1 day

\$16

1 day

STEP

| ? 1 | Write the rates | • |
|------------|-----------------|---|
| | Amount earned | |
| | | |

Number of days

\$32

\$48

3 days

\$64 $\frac{1}{4 \text{ days}} =$

 $\frac{332}{2 \text{ days}} = \frac{310}{1 \text{ day}}$

 $\frac{\$80}{5 \text{ days}} = \frac{\$16}{1 \text{ day}}$

rate to find how much Callie earns for 10 days of dog sitting?

STEP 2

ò

Put the amount earned in the numerator and the number of days in the denominator.

Each rate is equal to
$$\frac{\$16}{1 \text{ day}}$$
, or $\$16$ per day

Compare the rates. The rates are all equal. This means the rate is constant, so the relationship is proportional.

The constant rate of change is \$16 per day.



3. The table shows the distance Allison drove on one day of her vacation. Is the relationship between the distance and the time a proportional relationship? Did she drive at a constant speed? Explain.

| Time (h) | 1 | 2 | 3 | 4 | 5 |
|---------------|----|-----|-----|-----|-----|
| Distance (mi) | 65 | 120 | 195 | 220 | 300 |

Writing an Equation for a Proportional Relationship

If there is a proportional relationship between x and y, you can describe that relationship using the equation y = kx. The variable k is called the **constant of proportionality**, and it represents the constant rate of change or constant ratio between x and y. The value of k is represented by the equation $k = \frac{y}{x}$.

EXAMPLE 2

Two pounds of cashews shown cost \$19, and 8 pounds cost \$76. Show that the relationship between the number of pounds of cashews and the cost is a proportional relationship. Then write an equation for the relationship.

| 1 | СТІ | |
|---|-----|--|
| L | 211 | |
| | | |

Make a table relating cost in dollars to pounds.

| Number of Pounds | 2 | 3 | 8 |
|------------------|----|-------|----|
| Cost (\$) | 19 | 28.50 | 76 |

STEP 2

0

Write the rates. Put cost in the numerator and pounds in the denominator. Then simplify each rate.

 $\frac{\text{Cost}}{\text{Number of Pounds}} \longrightarrow \frac{19}{2} = 9.50 \qquad \frac{28.50}{3} = 9.50 \qquad \frac{76}{8} = 9.50$

The rates are all equal to \$9.50 per pound. They are constant, so the relationship is proportional. The constant rate of change is \$9.50 per pound.

STEP 3 To write an equation, first tell what the variables represent.

- Let *x* represent the number of pounds of cashews.
- Let y represent the cost in dollars.
- Use the numerical part of the constant rate of change as the constant of proportionality.

So, the equation for the relationship is y = 9.5x.



Cashews

How can you use your equation to find the cost of 6 pounds of cashews?





Math On the Sn

my.hrw.com



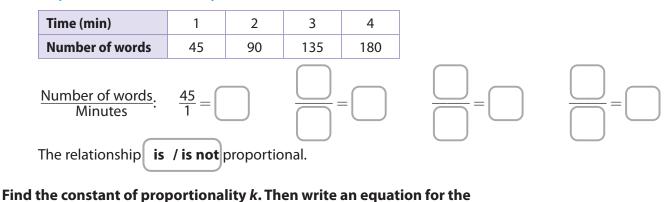


4. For a school field trip, there must be 1 adult to accompany 12 students, 3 adults to accompany 36 students, and 5 adults to accompany 60 students. Show that the relationship between the number of adults and the number of students is a proportional relationship. Then write an equation for the relationship.

| Number of students | 12 | 36 | 60 |
|--------------------|----|----|----|
| Number of adults | 1 | 3 | 5 |

Guided Practice

 Based on the information in the table, is the relationship between time and the number of words typed a proportional relationship? (Explore Activity and Example 1)



relationship between x and y. (Example 2)

| 2. | X | 2 | 4 | б | 8 | 3. | X | 8 | 16 | 24 | 32 |
|----|---|----|----|----|----|----|---|---|----|----|----|
| | у | 10 | 20 | 30 | 40 | | у | 2 | 4 | 6 | 8 |

ESSENTIAL QUESTION CHECK-IN

4. How can you represent a proportional relationship using an equation?

Name_

Information on three car-rental companies is given.

5. Write an equation that gives the cost y of renting a

car for *x* days from Rent-All.

6. What is the cost per day of renting a car

from A-1? _____

7. Analyze Relationships Which company offers the best deal? Why?

| Rent-All | | | | | | | | |
|---|--------|----|------------|--|-----------|--|--|--|
| Days | Days 3 | | | 5 | б | | | |
| Total Cost (\$) | 55.50 | 74 | .00 | 92.50 | 111.00 | | | |
| A-1 Rentals The cost <i>y</i> of renting a car for <i>x</i> days is \$10.99 for each half day. | | | rei frc | Car To e cost of nting a ca om us is j 9.25 per | ar ust | | | |

8. Critique Reasoning A skydiver jumps out of an airplane. After 0.8 second, she has fallen 100 feet. After 3.1 seconds, she has fallen 500 feet. Emtiaz says that the skydiver should fall about 187.5 feet in 1.5 seconds. Is his answer reasonable? Explain.

Steven earns extra money babysitting. He charges \$31.25 for 5 hours and \$50 for 8 hours.

- **9.** Explain why the relationship between how much Steven charges and time is a proportional relationship.
- **10. Interpret the Answer** Explain what the constant rate of change means in the context.
- **11.** Write an equation to represent the relationship. Tell what the variables represent.
- 12. How much would Steven charge for 3 hours?



Date_

A submarine dives 300 feet every 2 minutes, and 6,750 feet every 45 minutes.

- **13.** Find the constant rate at which the submarine dives. Give your answer in feet per minute and in feet per hour.
- **14.** Let *x* represent the time of the dive. Let *y* represent the depth of the submarine. Write an equation for the proportional relationship using the rate in feet per minute.
- **15. Draw Conclusions** If you wanted to find the depth of a submarine during a dive, would it be more reasonable to use an equation with the rate in feet per minute or feet per hour? Explain your reasoning.

FOCUS ON HIGHER ORDER THINKING

16. Make a Conjecture There is a proportional relationship between your distance from a thunderstorm and the time from when you see lightning and hear thunder. If there are 9 seconds between lightning and thunder, the storm is about 3 kilometers away. If you double the amount of time between lightning and thunder, do you think the distance in kilometers also double? justify your reasoning.

17. Communicate Mathematical Ideas A store sells 3 ears of corn for \$1. They round prices to the nearest cent as shown in the table. Tell whether you would describe the relationship between cost and number of ears of corn as a proportional relationship. Justify your answer.

| Ears of corn | 1 | 2 | 3 | 4 |
|---------------------|------|------|------|------|
| Amount charged (\$) | 0.33 | 0.67 | 1.00 | 1.34 |

Work Area

HOT

4.3 Proportional Relationships and Graphs

Students will use graphs to represent and analyze proportional relationships.

7.2.4.3

ESSENTIAL QUESTION

How can you use graphs to represent and analyze proportional relationships?

EXPLORE ACTIVITY

Graphing Proportional Relationships

You can use a graph to explore proportional relationships.

Most showerheads that were manufactured before 1994 use 5 gallons of water per minute. Is the relationship between the number of gallons of water and the number of minutes a proportional relationship?

Each minute, 5 gallons of water are used. So for 2 minutes, 2 · 5 gallons are used.

A Complete the table.

| · . | | | | | | |
|------------------|---|---|---|----|----|--|
| Time (min) | 1 | 2 | 3 | | 10 | |
| Water Used (gal) | 5 | | | 35 | | |

B Based on the table, is this a proportional relationship? Explain your answer.

C Write the data in the table as ordered pairs (time, water used).

(1, 5), (2, ____), (3, ____), (___, 35), (10, ____)

D Plot the ordered pairs.

E If the showerhead is used for 0 minutes, how many gallons of water will be used? What ordered pair represents this situation? What is this location called?

50 40 20 2 4 6 8 10 Time (min)

Water Use

F Draw Conclusions If you continued the table to include 23 minutes, would the point (23, 125) be on this graph? Why or why not?



Identifying Proportional Relationships

In addition to using a table to determine if a relationship is proportional, you also can use a graph. A relationship is a proportional relationship if its graph is a straight line through the origin.

EXAMPLE 1 Real World

A house cleaning company charges \$45 per hour. Is the relationship a proportional relationship? Explain.



| properties | | pb.e | | ur costs \$ | 45. So foi | • |
|------------|---|-------------------|----------------|---|------------------------------------|----------------|
| STEP 1 | Make a table. | | 2 hours | , the cost i | s 2 · \$45 | =\$90. |
| | T (1) | 4 | | 2 | _ | 0 |
| | Time (h) | 1 | 2 | 3 | 5 | 8 |
| | Total cost (\$) | 45 | 90 | 135 | 225 | 360 |
| STEP 2 | Write the dat | a in the t | able as orde | ered pairs | (time, cos | t). |
| | (1, 45), (2, 90) | , (3, 135), | (5, 225), (8, | 360) | | |
| STEP 3 | Graph the or | dered pai | rs. | | | |
| | 500 400 300 100 0 2 | 4 6 8 Time (h) | tot Plot | ce time on t al cost on t t each poin nect the p | the y-axis. t. | |
| | The graph is a | a line tha | t goes throu | ugh the or | igin. | |
| • | So, the relation | onship is | proportiona | l. The poir | nt (1, 45) d | on the grap |
| : 0 | shows that th | ne unit rat | te is \$45 for | 1 hour. | | |
| | | | | | | |
| | | | | | | |
| YOUR TUR | | | | | | |
| bowling | nts bowling sho game. Is the re hip? Explain. | | | - | Total Cost (5) 0 20 10 10 | |
| Games | 1 | 2 | 3 4 | | 10 Total | |
| Total Co | ost (\$) 11 | 16 2 | 21 26 | | ວີ | 2 4 6 Games |
| | | | | | | |
| | | | | | | |
| | | | | | | |

C Houghton Mifflin Harcourt Publishing Company



Analyzing Graphs

Recall that you can describe a proportional relationship with the equation y = kx. The constant of proportionality k tells you how steep the graph of the relationship is. The greater the absolute value of k, the steeper the line.



The graph shows the relationship between time in minutes and the number of miles Damon runs. Write an equation for this relationship.

form a line through the STEP 1 Choose a point on the graph and tell 5 origin so the relationship what the point represents. is proportional. Distance (mi) The point (25, 2.5) represents the distance 3 (2.5 miles) that Damon runs in 25 minutes. STEP 2 What is the constant of proportionality? Because $\frac{\text{distance}}{\text{time}} = \frac{2.5 \text{ min}}{25 \text{ min}} = \frac{1}{10}$, the constant Ο 10 20 30 40 50 Time (min) of proportionality is $\frac{1}{10}$. Write an equation in the form y = kx. STEP 3 $y = \frac{1}{10} x$ Reflect 2. Communicate Mathematical Ideas What does the point (0, 0) on the graph represent? **Math Talk Mathematical Processes** 3. What If? Suppose you drew a graph representing the relationship What is the meaning of the point on the graph $y = \frac{1}{9}x$ between time in minutes and the number of miles Esther runs. in Exercise 4 with How would the graph compare to the one for Damon? Explain. x-coordinate 1?

YOUR TURN Distance (mi) 80 4. The graph shows the relationship between the 60 distance a bicyclist travels and the time in hours. 40 **a.** What does the point (4, 60) represent? 20 0 2 4 6 8 Time (h) Personal **b.** What is the constant of proportionality? **Math Trainer Online Assessment c.** Write an equation in the form y = kx for this relationship. and Intervention

my.hrw.com

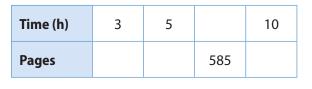
Math On the Spo my.hrw.com

The points appear to

Guided Practice

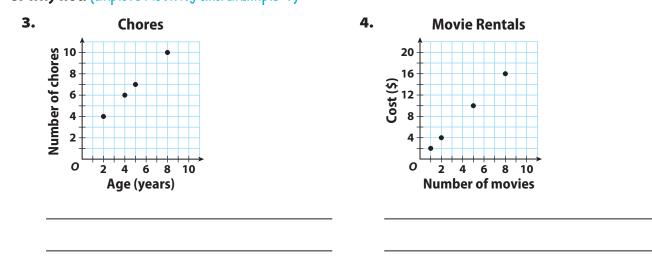
Complete each table. Tell whether the relationship is a proportional relationship. Explain why or why not. (Explore Activity)

- **1.** A student reads 65 pages per hour.
- **2.** A babysitter makes \$7.50 per hour.

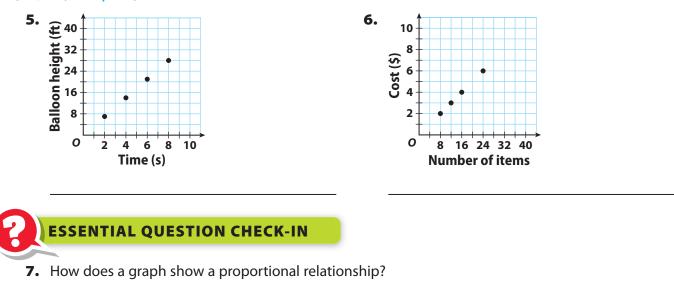


| Time (h) | 2 | | 5 | |
|-------------|---|-------|---|----|
| Amount (\$) | | 22.50 | | 60 |

Tell whether the relationship is a proportional relationship. Explain why or why not. (Explore Activity and Example 1)



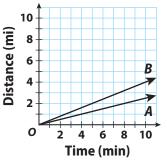
Write an equation of the form y = kx for the relationship shown in each graph. (Example 2)



Class.

4.3 Independent Practice

For Exercises 8–12, the graph shows the relationship between time and distance run by two horses.



- **8.** Explain the meaning of the point (0, 0).
- **9.** How long does it take each horse to run a mile?
- **10.** Multiple Representations Write an equation for the relationship between time and distance for each horse.
- **11. Draw Conclusions** At the given rates, how far would each horse run in 12 minutes?
- **12.** Analyze Relationships Draw a line on the graph representing a horse than runs faster than horses A and B.

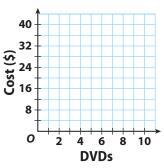




13. A bullet train can travel at 170 miles per hour. Will a graph representing distance in miles compared to time in hours show a proportional relationship? Explain.

14. Critical Thinking When would it be more useful to represent a proportional relationship with a graph rather than an equation?

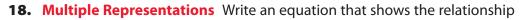
- **15.** Multiple Representations Bargain DVDs cost \$5 each at Mega Movie.
 - **a.** Graph the proportional relationship that gives the cost *y* in dollars of buying *x* bargain DVDs.



b. Give an ordered pair on the graph and explain its meaning in the real world context.

The graph shows the relationship between distance and time as Glenda swims.

- **16.** How far did Glenda swim in 4 seconds? ______
- **17.** Communicate Mathematical Ideas Is this a proportional relationship? Explain your reasoning.



between time and distance. _____



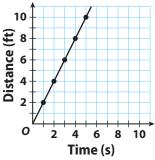
FOCUS ON HIGHER ORDER THINKING

19. Make a Conjecture If you know that a relationship is proportional and are given one ordered pair that is not (0, 0), how can you find another pair?

The tables show the distance traveled by three cars.

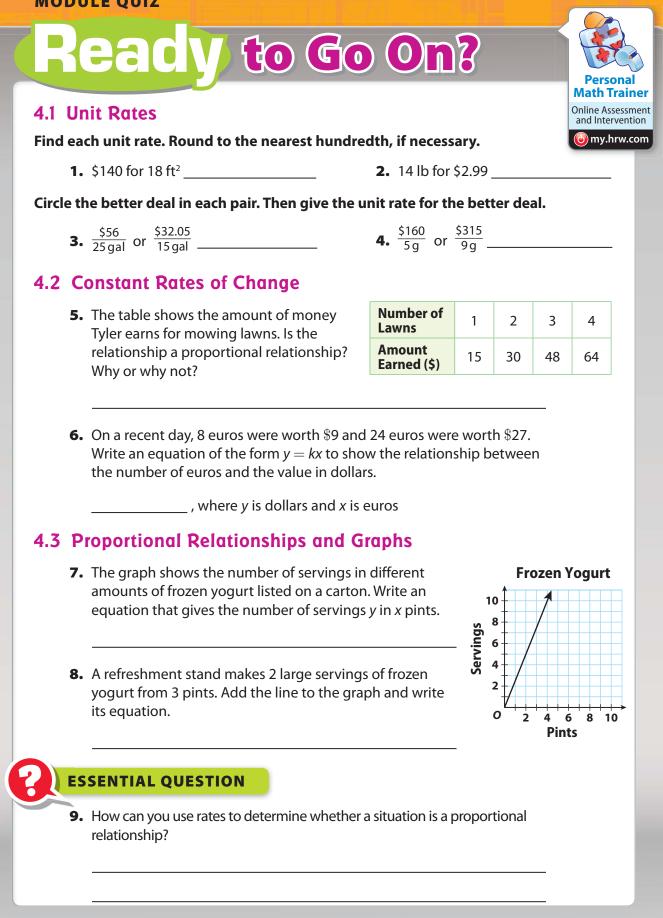
| | Car 1 | Car 2 | | | Car 3 | |
|----------|---------------|----------|---------------|----|--------|---------------|
| Time (h) | Distance (mi) | Time (h) | Distance (mi) | Ti | me (h) | Distance (mi) |
| 0 | 0 | 0 | 0 | | 0 | 0 |
| 2 | 120 | 5 | 200 | | 1 | 65 |
| 3 | 180 | 10 | 400 | | 2 | 85 |
| 5 | 300 | 15 | 600 | | 3 | 105 |
| 6 | 360 | 20 | 800 | | 4 | 125 |

- **20.** Communicate Mathematical Ideas Which car is not traveling at a constant speed? Explain your reasoning.
- **21.** Make a Conjecture Car 4 is traveling at twice the rate of speed of car 2. How will the table values for car 4 compare to the table values for car 2?



Work Area

MODULE QUIZ



MODULE 4 MIXED REVIEW Assessment Readiness



Selected Response

- 1. Kori spent \$46.20 on 12 gallons of gasoline. What was the price per gallon?
 - **(A)** \$8.35 **(C)** \$2.59
 - **B** \$3.85 **D** \$0.26
- 2. A rabbit can run short distances at a rate of 35 miles per hour. A fox can run short distances at a rate of 21 miles per half hour. Which animal is faster, and by how much?
 - (A) The rabbit; 7 miles per hour
 - (B) The fox; 7 miles per hour
 - C The rabbit; 14 miles per hour
 - D The fox; 14 miles per hour
- **3.** A pet survey found that the ratio of dogs to cats is $\frac{2}{5}$. Which proportion shows the number of dogs if the number of cats is 140?

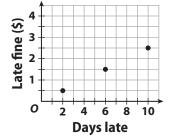
| A | $\frac{2 \text{ dogs}}{5 \text{ cats}}$ | = | 140 dogs 350 cats |
|---|---|---|-----------------------------|
| ₿ | $\frac{2 \text{ dogs}}{5 \text{ cats}}$ | = | <u>140 cats</u> 350 dogs |
| © | $\frac{2 \text{ dogs}}{5 \text{ cats}}$ | = | 28 dogs 140 cats |
| D | $\frac{2 \text{ dogs}}{5 \text{ cats}}$ | = | 56 dogs 140 cats |

- **4.** What is the cost of 2 kilograms of flour if 3 kilograms cost \$4.86 and the unit price for each package of flour is the same?
 - (A) \$0.81
 (C) \$3.24
 (B) \$2.86
 (D) \$9.72
- One gallon of paint covers about 450 square feet. How many square feet will 1.5 gallons of paint cover?

| A 300 ft ² | C 675 ft ² |
|-----------------------|-----------------------|
|-----------------------|-----------------------|

B 451.5 ft² **D** 900 ft²

6. The graph shows the relationship between the late fines the library charges and the number of days late.



What is an equation for the relationship?

| (A) $y = 0.25x$ | (C) $y = 0.50x$ |
|-----------------|-----------------|
| (B) $v = 0.40x$ | (n) $v = 0.75x$ |

Mini-Task

 School is 2 miles from home along a straight road. The table shows your distance from home as you walk home at a constant rate.

| Time (min) | 10 | 20 | 30 |
|----------------------------|-----|----|-----|
| Distance from home (mi) | 1.5 | 1 | 0.5 |

- **a.** Is the relationship in the table proportional?
- **b.** Find your distance from school for each time in the table.
- **c.** Write an equation representing the relationship between the distance from school and time walking.